

# Daily Market Information Report – Tuesday, March 13, 2018

The following information is collected from various sources and disseminated by Beef Farmers of Ontario.

### ONTARIO DIRECT TO PACKER RAILGRADE CATTLE TRADE

Prices are on a carcass weight basis before grade and weight discounts, regardless of delivery date:

Prices reported for Monday March 12, 2018

**A Grade Steers** 254.00-256.00 **A Grade Heifers** 253.00-255.00

## **ONTARIO LIVE CATTLE TRADE**

Today at Brussels Livestock: 135 Fed Cattle & 275 Cows

	Price Range	Тор
Choice Steers & Heifers	150.00-155.00	162.00
Second Cut Cattle	145.00-150.00	
Beef Cows	75.00-85.00	103.00
Export Cows	68.00-77.00	83.00
D1 & D2	66.00-72.00	
D3	58.00-66.00	
D4	50.00-58.00	

Fed steers and heifers sold on a strong active trade. Cows sold on a steady market. *March 14th @7:00 pm- Bred Cow Sale!* 

Today at Ontario Livestock Exchange: 456 Veal & 132 Cows

	Price Range	Тор
Good quality Cows	74.00-84.50	102.00
Good Beef Veal	137.00-211.00	
Good Holstein Veal	126.00-143.00	
Medium Holstein Veal	113.00-125.00	
Plain Holstein Veal	90.00-110.00	
Heavy Holstein Veal	105.00-128.00	

Veal calves sold on a steady market. Cull cows sold on a good demand at prices \$4.00 higher.

Today at Keady Livestock Market: 258 Stockers, 17 cows and bulls, 98 Dollar calves

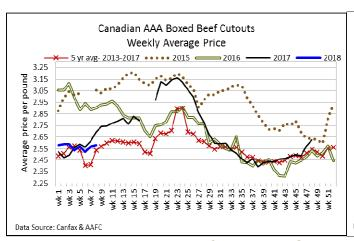
Steers	Price Range	Heifers	Price Range
1000+	164.00-168.00	800-899	115.00-165.00
900-999	170.00-185.75	700-799	171.00-185.00
800-899	185.00-194.00	600-699	194.00-215.00
700-799	187.00	500-599	200.00-210.00
600-699	195.00-228.00	400-499	213.00-223.00
500-599	228.00-278.00	399-	200.00-238.00
400-499	277-290.00	Cows	70.00-84.50 top 102.0

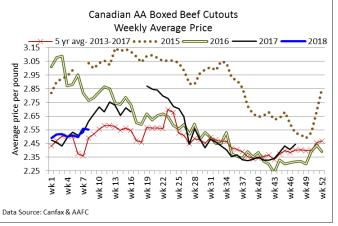
All classes of stocker and feeder cattle on a fully steady market. Cull cows sold at prices \$6.00-\$8.00 cwt higher. Dollar calves were higher with sales from \$140.00-\$350.00 per head. *April 7th @ 2:00 pm- Saunders Bull Sale!* www.keadylivestock.com/auction/special\_livestock.html

Ontario auction sales on **Monday** saw weighted prices for:

	Volume	Price Range	Average	Тор
Cows	315	59.62-76.60	65.78	84.50
Bulls under 1,600 lbs	3	100.00-120.0	110.00	120.00
Bulls over 1600 lbs	10	85.40-98.10	91.98	110.00
Veal calves over 600 lbs	83	109.56-146.69	127.02	176.00
Veal calves under 125 lbs	487	89.23-248.51	145.38	327.00

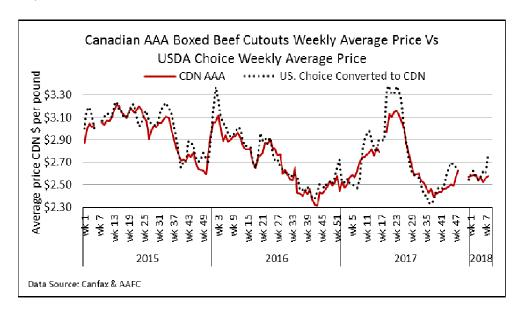
To check out individual auction market results on the Ontario Beef website go to ttp://www.ontariobeef.com/markets/marketreports.aspx





## **CANADIAN BOXED BEEF CUT-OUT VALUES**

Week Ending	AAA	AA
February 23, 2018	2.5806	2.5516
February 16, 2018	2.5689	2.5594
February 9, 2018	2.5236	2.4969



## **U.S. BOXED BEEF CUT-OUT VALUES (U.S. funds)**

	Choice	Select
	600-900	600-900
Cutout Values (noon estimate):	224.01	217.30
Change (from yesterday's close):	+0.11	-0.19
<b>Current Five Day Average:</b>	223.77	216.39

#### ALBERTA DIRECT TRADE

Alberta direct trade remains untested. Canfax reports: "Show lists this week are smaller in volume than the previous week but 18% larger than the same time last year. By the sounds of things there still are a few big cattle standing in Alberta feedlots. Last week there were a few producers looking for flat bids with no weight discounts, as a small percentage of their cattle would have carcass weighing over 1000lb."

### U.S. TRADE (U.S. funds)

The US cash cattle trade was light to moderate this afternoon in most areas, which was very unexpected. Trade in the south ranged from \$126.00-\$127.00 live which is steady to slightly stronger than last week. Business in the north is reported from \$126.00-\$128.00 live and \$204.00 dressed, which is steady to \$1.00 stronger. Asking prices are sitting at \$129.00 live in the south and \$206.00-\$207.00 dressed in the north. Bids in Nebraska are currently sitting at \$204.00-\$205.00 on a dressed basis.

Choice and Select Steers and Heifers: Live 126.00-128.00

Rail 204.00

### CHICAGO MERCANTILE EXCHANGE

Closing quotes on futures today were as follows:

Live C	attle		Feede	ler Cattle Corn Soybeans		Canadian \$								
\$/cwt	US		\$/cwt	US		\$/bu l	JS	¢/bu	\$/bu	US	¢/bu			
Apr	121.90	+0.35	Mar	141.55	-0.62	Mar	3.854	+1.2	Mar	10.404	+7.2	Spot	77.45	-0.48
Jun	113.15	-0.12	Apr	142.30	-0.27	May	3.916	+1.0	May	10.486	+7.6	Mar	77.28	-0.66
Aug	110.77	-0.05	May	143.12	-0.97	Jul	3.996	+1.2	Jul	10.594	+8.4	Jun	77.43	-0.65
Oct	113.70	-0.35	Aug	148.05	-1.02	Sep	4.044	+1.6	Aug	10.606	+8.4	Sep	77.58	-0.63
Dec	116.62	-0.47	Sep	149.25	-0.95	Dec	4.096	+2.0	Sep	10.496	+8.0	Dec	77.70	-0.63
Feb	117.85	-0.25	Oct	149.37	-0.95	Mar	4.160	+1.6	Nov	10.440	+8.0	Mar	77.82	-0.62

Beef Farmers of Ontario, 130 Malcolm Road, Guelph, ON N1K 1B1 Phone: (519) 824-0334 Fax: (519) 824-1930 or email: markets@ontariobeef.com