

Daily Market Information Report – Friday July 31, 2020

The following information is collected from various sources and disseminated by Beef Farmers of Ontario. **ONTARIO DIRECT TO PACKER RAILGRADE CATTLE TRADE**

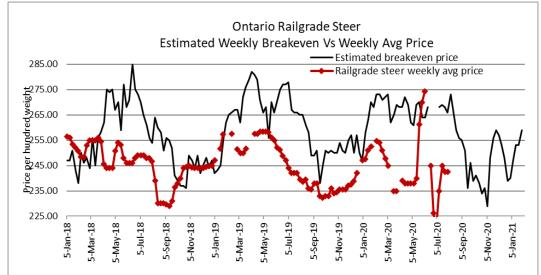
Prices are on a carcass weight basis before grade and weight discounts. (Prices regardless of delivery date).

A Grade Steers

ers 240.00-245.00 (delivery in 1-2 weeks)

A Grade Heifers

239.00-245.00 (delivery in 1-2 weeks)



The information provided on this report is based on weighted averages for actual data collected. Input costs are a guideline only and will vary from producer to producer. BFO does not take any responsibility and accepts no legal liability arising from or connected to damages or losses experienced by producers when using this information. This is to be used at your own risk.

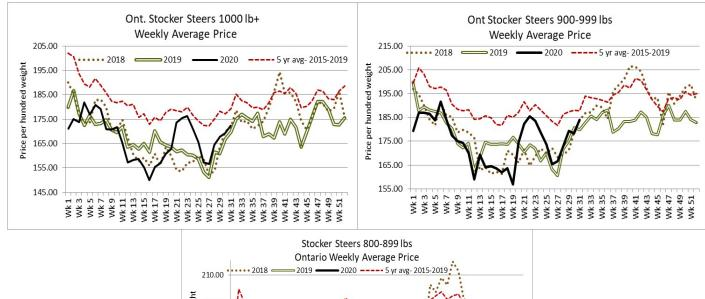
ONTARIO LIVE CATTLE TRADE

Brussels Liv	estock- 619 stockers	5					
Steers	Price Range	Average	Тор	Heifers	Price Range	Average	Тор
1000+	161.50-175.00	168.17	179.50	900+	159.25-172.75	164.68	177.50
900-999	176.00-192.50	185.77	192.50	800-899	137.00-162.00	152.86	174.50
800-899	173.00-202.50	191.93	202.50	700-799	153.00-180.00	166.80	180.00
700-799	177.00-217.00	201.89	217.00	600-699	180.00-201.00	193.03	201.00
600-699	203.00-225.00	218.33	225.00	500-599	177.00-194.00	186.09	205.00
500-599	221.00-250.00	237.35	250.00	400-499	135.00-212.00	172.33	212.00
400-499	251.00-272.00	263.86	272.00				
399-	240.00-283.00	258.00	283.00				

Calves sold steady to last week's prices and yearlings sold at steady to stronger prices from last week.

Ontario auction sales on Thursday saw weighted prices for:

	Volume	Price Range	Average	Тор
Large & Medium Frame Fed Steers +1250 lbs	33	128.00-147.00	137.28	148.50
Large & Medium Frame Fed Heifers +1000 lbs	15	120.73-142.20	130.73	145.00
Fed steers, dairy and dairy cross +1250 lbs	47	104.25-127.00	115.55	127.00
Cows	422	64.72-89.52	78.67	118.00
Bulls all weights	15	102.00-124.53	111.98	139.00
Veal +600 lbs	129	103.55-147.67	117.41	210.00

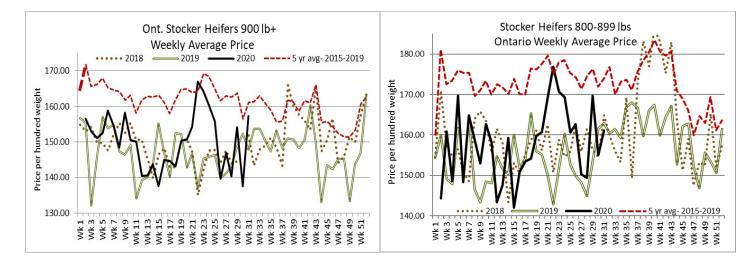




Stocker sale at Ontario Livestock Exchange: July 30, 2020 - 201 Stockers

Steers	Price Range	Average	Тор	Heifers	Price Range	Average	Тор
800-899	145.00-175.00	154.28	184.00	700-799	155.00-190.00	177.96	190.00
700-799	190.00-202.50	195.63	202.50	600-699	155.00-175.00	164.17	175.00
600-699	155.00-206.00	192.56	206.00	500-599	82.50-182.50	144.50	182.50
500-599	187.50-218.00	199.61	220.00				

Feeder cattle continue to sell firm to stronger.



Stocker sale at: Ontario Stockyards Inc: July 30, 2020 – 308 Stockers

Steers	Price Range	Average	Тор	Heifers	Price Range	Average	Тор
1000+	150.00-166.00	156.68	170.00	900+	143.00-159.00	154.74	159.00
900-999	166.00-188.50	177.91	188.50	800-899	94.00-150.00	122.65	157.00
800-899	175.00-195.50	187.87	198.00	700-799	110.00-163.00	137.90	174.00
700-799	165.00-213.00	192.68	213.00	600-699	150.00-202.00	177.71	209.00
600-699	196.00-240.00	221.57	250.00	500-599	190.00-212.00	199.31	212.00
500-599	192.50-262.00	227.17	262.00	400-499	212.50-240.00	227.75	240.00
400-499	219.00-272.00	246.99	279.00	300-399	225.00-250.00	235.95	250.00
399-	230.00-250.00	246.94	285.00				

Calves traded very actively at fully steady prices. Yearlings were stronger.

U.S. BOXED BEEF CUT-OUT VALUES (U.S. funds)

	Choice	Select
	600-900	600-900
Cutout Values (noon estimate):	203.38	191.06
Change (from yesterday's close):	+1.58	+0.47
Current Five Day Average:	202.04	190.01

QUEBEC ELECTRONIC AUCTION MARKET (F.O.B. THE FEEDLOT)

	Price	Change from Last Week
For the week ending July 30, 2020	240.00-244.00	-0.74

ALBERTA DIRECT TRADE

Alberta's direct trade on Wednesday was noted from \$225.00-\$229.00 delivered on a dressed basis, up \$1.00 from last week's trade. Thursday saw a light test from \$225.00-\$227.00 which is steady to last week. On a picked up basis trade was reported from \$222.00-\$227.50 with steers averaging \$223.97 up \$0.30 while heifers averaged \$222.25 down \$1.39.

Steers	Live FOB	N/T	Rail FOB	223.50-227.50
Heifers	Live FOB	N/T	Rail FOB	222.00-223.50

U.S. TRADE (U.S. funds)

The U.S. cash cattle trade this week is averaging \$1.00 higher on a live basis with southern trade mostly from \$97.00-\$97.50. Business in the north this week has ranged from \$155.00-\$162.00 dressed, majority at \$160.00 dressed which is up by \$2.00 from last week. Today, the market is untested however sellers in Nebraska have not taken bids of \$163.00 dressed. It appears that trade for this week could be completed.

Choice and Select Steers and Heifers:

Live 95.00-103.00 weekly range Rail 155.00-162.00 weekly range

CHICAGO MERCANTILE EXCHANGE

Closir	ng quote:	s on futi	ures to	day were	as follo	ws:								
Live Ca	attle	tle Feeder Cattle Corn			Soybeans Canadia				dian \$					
Aug	102.82	+1.10	Aug	144.67	+1.65	Sep	3.160	+0.2	Aug	8.974	+5.6	Spot	74.71	+0.32
Oct	107.87	+1.12	Sep	146.22	+1.80	Dec	3.270	+0.2	Sep	8.902	+3.4	Sep	74.72	+0.31
Dec	111.55	+1.10	Oct	146.65	+2.12	Mar	3.382	+0.0	Nov	8.924	+4.2	Dec	74.73	+0.31
Feb	114.55	+1.02	Nov	146.82	+2.25	May	3.460	+0.2	Jan	8.980	+4.2	Mar	74.74	+0.31
Apr	115.85	+1.20	Jan	144.60	+1.47	Jul	3.522	+0.2	Mar	8.954	+3.6	Jun	74.72	+0.31
Jun	109.95	+1.12	Mar	143.35	+1.17	Sep	3.554	+0.4	May	8.982	+4.2	Sep	74.71	+0.31
	6.0				0.1 1 1 1414	4 8 4 8	(540) 00		(540) 00					

Beef Farmers of Ontario, 130 Malcolm Road, Guelph, ON N1K 1B1 Phone: (519) 824-0334 Fax: (519) 824-9161 or email: markets@ontariobeef.com