

Daily Market Information Report – Friday November 6, 2020

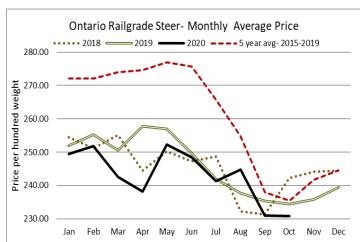
The following information is collected from various sources and disseminated by Beef Farmers of Ontario.

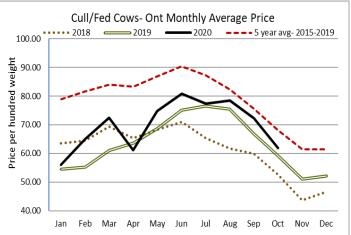
ONTARIO DIRECT TO PACKER RAILGRADE CATTLE TRADE

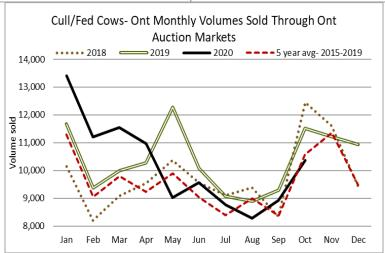
Prices are on a carcass weight basis before grade and weight discounts. (Prices regardless of delivery date).

A Grade Steers
A Grade Heifers

No bids or sales reported today. Trade for the week was at \$228.00-delivery Nov 16-30th No bids or sales reported today. Trade for the week was at \$228.00-delivery Nov 16-30th







ONTARIO LIVE CATTLE TRADE

Today at Brussels Livestock- 1,750 stockers (sale in progress)

Steers	Price Range	Average	Тор	Heifers	Price Range	Average	Тор
800-899	162.00-187.75	181.96	187.75	900+	127.00-150.00	145.59	150.00
700-799	157.00-188.50	178.98	192.00	800-899	143.00-163.00	154.60	163.00
600-699	180.00-220.50	202.37	234.00	700-799	144.00-166.00	156.22	169.50
500-599	200.00-229.00	219.05	336.00	600-699	156.00-176.00	168.70	176.00
400-499	215.00-254.00	237.52	254.00	500-599	164.00-188.00	175.37	218.00
399	237.00-270.00	254.50	277.00	400-499	180.00-210.00	195.65	211.50
				300-399	170.00-215.00	208.19	220.00

Calves are selling actively at steady prices. Yearling had not started to trade at time of reporting. Final results will be posted on Monday.

Today at Keady Livestock Market- 773 stockers

Steers	Price Range	Average	Тор	Heifers	Price Range	Average	Тор
800-899	160.00-205.00	182.13	205.00	700-799	150.00-176.50	164.40	176.50
700-799	204.00-211.00	208.24	213.00	600-699	167.00-180.00	175.34	180.00
600-699	193.00-234.00	216.17	234.00	500-599	141.00-204.00	185.52	204.00
500-599	212.00-251.00	232.92	251.00	400-499	180.00-220.00	203.74	229.00
400-499	245.00-287.50	263.75	287.50	300-399	217.50-260.00	234.71	260.00
399-	215.00-280.00	240.69	289.00	299-	225.00-260.00	253.00	260.00

Good quality, vaccinated calves sold fully steady, while second cut and non-vaccinated calves sold under pressure.

Ontario auction sales on **Thursday** saw weighted prices for:

	Volume	Price Range	Average	Top
Large & Medium Frame Fed Steers +1250 lbs	152	130.00-139.25	135.03	145.00
Large & Medium Frame Fed Heifers +1000 lbs	39	110.00-133.75	125.66	139.50
Fed steers, dairy and dairy cross +1250 lbs	54	108.00-116.50	112.93	122.00
Cows	579	55.59-70.50	62.97	111.00
Bulls all weights	28	75.00-100.27	87.26	109.00
Veal +600 lbs	104	115.70-134.81	126.17	180.00

Stocker sale at Ontario Livestock Exchange: November 5, 2020 – 336 Stockers

Steers	Price Range	Average	Тор	Heifers	Price Range	Average	Top
800-899	127.50-157.50	142.68	160.00	900+	85.00-149.00	124.90	149.00
700-799	136.00-177.00	161.97	180.00	800-899	107.50-127.50	113.62	140.00
600-699	167.50-210.00	184.72	210.00	700-799	105.00-156.00	129.00	156.00
500-599	157.50-232.50	205.49	232.50	600-699	107.50-170.00	141.50	170.00
400-499	170.00-230.00	204.71	230.00	500-599	120.00-152.50	140.36	165.00
399	130.00-245.00	197.71	245.00	400-499	140.00-197.50	164.62	197.50

Stockers sold steady.

Stocker sale at Ottawa Livestock Exchange: November 5, 2020–120 Stockers

Steers	Price Range	Average	Тор	Heifers	Price Range	Average	Top
600-699	186.00-205.00	196.44	205.00	600-699	142.00-165.00	155.78	173.00
500-599	168.00-202.00	181.17	226.00	500-599	142.00-173.00	162.85	173.00
400-499	215.00-232.00	221.60	232.00				
399-	122.00-244.00	203.25	244.00				

Stocker sale at: Ontario Stockyards Inc: November 5, 2020–730 Stockers

Steers	Price Range	Тор	Heifers	Price Range	Тор
1000+	144.00-163.00	170.00	700-799	135.00-162.00	167.00
900-999	170.00-192.50	196.00	600-699	157.00-195.00	197.50
800-899	152.00-182.00	187.00	500-599	157.00-192.00	202.50
700-799	157.00-183.00	186.00	400-499	190.00-206.00	210.00
600-699	160.00-208.00	213.50	300-399	155.00-217.00	230.00
500-599	180.00-234.00	242.50			
400-499	220.00-250.00	257.50			
300-399	220.00-264.00	275.00			
O 111	and the second second			the second of the second	Account to the second s

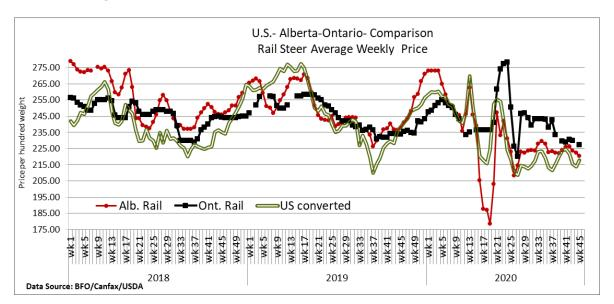
Quality considered, a very medium offering of calves and yearlings traded at steady prices

U.S. BOXED BEEF CUT-OUT VALUES (U.S. funds)

	Choice	Select
	600-900	600-900
Cutout Values (noon estimate):	213.31	197.76
Change (from yesterday's close):	+0.76	-1.21
Current Five Day Average:	209.79	195.06

QUEBEC ELECTRONIC AUCTION MARKET (F.O.B. THE FEEDLOT)

For the week ending November 5, 2020 Price Change from Last Week 224.00-225.50 -3.55



ALBERTA DIRECT TRADE

Alberta's direct trade this week was reported at \$223.00 delivered on a dressed basis. Canfax reports: "Sales are steady to 4.00 lower than last week. Light volumes of Canadian fed cattle also traded into the US. Depending on freight and dressing percentage sales to the US are working back to around 136.00 FOB the feedlot. Sales to the US are at a slight premium over local deals. Cattle that were marketed into the US would be picked up in 1-2 weeks"

Steers	Live FOB	136.00	Rail FOB	220.00-221.50
Heifers	Live FOR	136.00	Rail F∩R	221 50

U.S. TRADE (U.S. funds)

The U.S. cash cattle trade was fairly active on Thursday with live sales from \$102.50-\$107.00, majority were at the \$107.00 price with is up \$1.00 from last week's trade in the south and up around \$3.00 from last week's northern live sales. On the rail, trade ranged from \$163.00-\$167.00 dressed, averaging \$165.00-\$166.00 up \$3.00-\$4.00 from last week's weighted average prices. Today a couple of deals in Nebraska were noted at \$167.00 dressed while the rest of the country was quiet. Some clean up trade could still surface but the bulk of trade for the week has been completed.

Choice and Select Steers and Heifers: Live 102.50-107.00
Rail 16.000-167.00

CHICAGO MERCANTILE EXCHANGE

Closing quotes on futures today were as follows:

Live Ca	attle		Feede	r Cattle		Corn			Soyb	eans		Cana	dian \$	
Dec	108.65	+0.30	Nov	137.70	+0.12	Dec	4.066	-2.4	Nov	10.984	-3.2	Spot	76.75	+0.05
Feb	112.15	+0.70	Jan	135.92	+0.52	Mar	4.136	-1.0	Jan	11.014	-2.2	Dec	76.77	+0.07
Apr	116.05	+0.75	Mar	135.17	+0.42	May	4.176	+0.2	Mar	10.992	+1.2	Mar	76.79	+0.07
Jun	110.02	+0.55	Apr	136.55	+0.15	Jul	4.202	+1.4	May	10.970	+3.2	Jun	76.80	+0.07
Aug	109.17	+0.50	May	137.40	+0.00	Sep	3.962	+0.4	Jul	10.946	+3.6	Sep	76.80	+0.07
Oct	111.97	+0.45	Aug	143.12	-0.82	Mar	3.954	-0.2	Aug	10.814	+4.2	Dec	76.80	+0.07

Beef Farmers of Ontario, 130 Malcolm Road, Guelph, ON N1K 1B1 Phone: (519) 824-0334 Fax: (519) 824-9161 or email: markets@ontariobeef.com

ONTARIO STOCKER & FEEDER TRADE SPECIAL FALL SALES

Nov 7- 8:30 am	Stratton- Rainy River Cattlemens	Calves & Yearlings, cows etc
Nov 7- 11:00 am	Denfield Livestock Exchange	Local Calf Sale (must be vacc by Oct 15 th)
Nov 11-10:00 am	Kawartha Lakes Community Sales Barn	Fall Stocker Sale
Nov 13-9:00 am	Keady Livestock Market	Special Grass & Yard Yearling Sale
Nov 14-1:00 pm	Maple Hill Auctions Ltd	Vancise/Walnut Drive Female Sale
Nov 17-11:00 am	Ontario Stockyards Inc	All Vaccinated Stocker Sale
Nov 18-10:00 am	Kawartha Lakes Community Sales Barn	Peterborough/Victoria Counties Stocker Sale
Nov 18-1:00 pm	Ontario Livestock Exchange	Special Angus Stocker Sale(in regular sale)
Nov 20-9:00 am	Keady Livestock Market	Special Calf Sale
Nov 21-11:00 am	Denfield Livestock Exchange	Fall Stocker Sale- no cows please
Nov 21-1:00 pm	Maple Hill Auctions Ltd	Ontario Shorthorn Sale