

# DAILY MARKET INFORMATION REPORT - MONDAY JULY 31, 2023

### ONTARIO DIRECT TO PACKER RAILGRADE CATTLE TRADE

Prices are on a carcass weight basis before grade and weight discounts:

A Grade Steers

A Grade Heifers

No bids or new trade reported for today.

No bids or new trade reported for today.

Today at Ontario Stockyards Inc: 13 veal

 Veal Calves 600 lbs+
 Price Range
 Top

 180.00-214.00
 225.00

A light run of veal sold on a stronger market.

At Kawartha Lakes Community Sale Barn: July 29, 2023 - 136 cows, 6 bulls, 44 veal, 15 stockers, 9 fed cattle

	Price Range	Avg.	Тор
Cows	108.00-158.00	125.46	168.00
Veal Calves 600 lbs+	162.00-190.00	167.47	190.00
Veal Calves 125 lbs -	173.33-640.00	327.03	640.00

All classes of cattle sold on a steady market.

### **ONTARIO STOCKER & FEEDER TRADE**

Stocker sale at Brussels Livestock: July 28, 2023 – 526 Stockers

Steers	Price Range	Average	Тор	Heifers	Price Range	Average	Тор
1000+	250.00-293.00	273.71	299.00	900+	235.00-276.50	252.21	282.00
900-999	298.00-323.00	307.53	323.00	800-899	238.00-280.25	256.34	300.25
800-899	284.00-335.00	315.16	335.00	700-799	216.00-287.50	253.94	291.00
700-799	294.00-331.00	320.80	331.00	600-699	225.00-289.00	258.63	289.00
600-699	299.00-332.50	316.44	342.50	500-599	210.00-325.00	263.33	325.00
500-599	330.00-390.00	363.33	390.00				
400-499	220.00-307.50	285.63	331.00				

Calves and yearlings sold on a strong active trade at steady prices.

### WEEKLY LIVE CATTLE EXPORTS-ONTARIO

	Week ending July 15, 2023	Week ending July 8, 2023	Year to Date
Total live slaughter cattle exported	1,605	1,400	71,216
through Ontario ports to the U.S.			
Steers & Heifers & Cows	1,523	1,303	68,425
Bulls	82	97	2.791

# CANADIAN- FEDERALLY INSPECTED PROCESSING-Canfax/CBGA

	Week Ending July 22, 2023	# of hd change from week ago	YTD	% Change (Week Ago)	% Change (Year Ago)
Grand Total	61,421	+2,169	1,732,563	+4%	-5%
Western Processing	49,029	+2,344	1,375,238	+5%	-5%
Eastern Processing	12,392	-265	357,325	-1%	-6%

# ONTARIO- FEDERALLY INSPECTED PROCESSING-Canfax/CBGA

Week Ending July 22, 2023 10.795

# of hd change from week ago -482

YTD % Change (Week Ago)

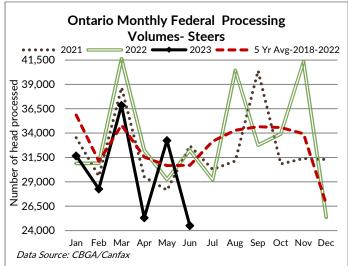
% Change (Year Ago)

**Grand Total** 

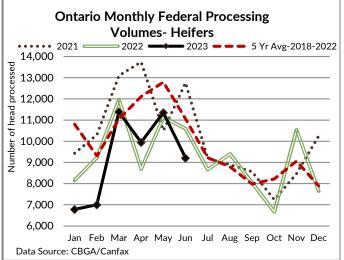
311.555

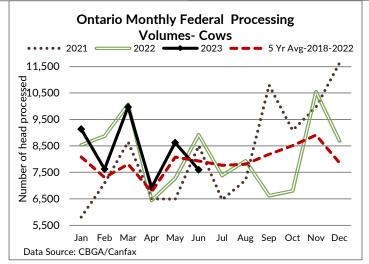
-1.8%

-8.6%



**Grand Total** 





# AVERAGE CARCASS WEIGHTS - CANADA-Canfax/CBGA

	Steers	Heifers	
July 22, 2023	891	803	
July 15, 2023	877	811	
July 23, 2022	892	809	

# AVERAGE CARCASS WEIGHTS - ONTARIO-Canfax/CBGA

	Steers	Heiters
July 22, 2023	934	815
July 15, 2023	941	838
July 23, 2022	933	803

# USDA ESTIMATED CATTLE PROCESSING VOLUME

VVeek Ending	Previous VVeek	Year Ago
July 29, 2023		
619,000	624,000	666,000

# U.S. BOXED BEEF CUT-OUT VALUES (U.S. FUNDS)

	Choice	Select
	600-900	600-900
Cutout Values (noon estimate):	302.06	279.96
Change (from yesterday's close):	+0.06	+2.42
Current Five Day Average:	303.32	278.33

### U.S. TRADE (U.S. FUNDS)

The U.S. cash cattle trade last week was basically at a standstill until Friday with very light volumes trading. Business in the south was reported from \$178.00-\$179.00 live down \$1.00-\$2.00 cwt from the previous week's southern trade. In the north live trade ranged from \$186.00-\$188.50 with dressed deals from \$288.00-\$295.00, mainly \$294.00-\$295.00 cwt which is steady to \$1.00 easier. Overall average prices for the week, reported by the USDA Mandatory Price Report saw live steers average \$184.81 down \$1.38 with heifers averaging \$184.19 down \$1.91 cwt from the previous week on average. On the rail steers averaged \$293.63 cwt dressed, down \$1.09 while heifers averaged \$294.14 down \$0.08.

Today, the market was quiet as both sides took inventory and new show lists were distributed. This week's offering is reported as larger in volume in the north while the south is seeing lower numbers. No bids are on the table and asking prices remain undefined, with little trade expected before Wednesday. Grain prices were under pressure as the extreme heat in the US has lessened and rain has fallen over the weekend in most growing regions in the US. The lower grains did not lend much support to the feeder cattle futures today.

Choice and Select Steers and Heifers: Live N/T Rail N/T

# CHICAGO MERCANTILE EXCHANGE

Closing quotes on futures *today* were as follows:

Closing	quotes on futur	es <i>today</i> were	as follows:					
Live Cattle	е		Feeder (	Cattle		Corn		
Aug	178.05	-0.10	Aug	245.60	+0.00	Sep	5.040	-17.0
Oct	179.52	-0.07	Sep	249.20	+0.22	Dec	5.130	-17.2
Dec	183.40	-0.20	Oct	251.02	+0.02	Mar	5.250	-16.6
Feb	187.17	-0.45	Nov	251.47	-0.40	May	5.320	-16.2
Apr	189.72	-0.65	Jan	249.70	-0.55	Jul	5.350	-15.4
Jun	183.50	-0.67	Mar	250.47	-0.40	Sep	5.196	-10.6
Soybeans			Soft Red	d Winter Wheat	:	Canadia	n \$	
Aug	14.456	-41.0	Sep	6.656	-38.4	Spot	75.89	+0.36
Sep	13.704	-62.4	Dec	6.916	-36.2	Sep	75.94	+0.37
Nov	13.316	-50.6	Mar	7.144	-33.2	Dec	76.03	+0.37
Jan	13.404	-49.2	May	7.244	-31.2	Mar	76.12	+0.37
Mar	13.362	-46.0	Jul	7.272	-27.2	Jun	76.15	+0.37
May	13.342	-43.2	Sep	7.336	-24.4	Sep	76.14	+0.37

Beef Farmers of Ontario I Phone: 519.824.0334 I Fax: 519.824.9101 I Email: markets@ontariobeef.com