

DAILY MARKET INFORMATION REPORT - FRIDAY June 6, 2025

ONTARIO DIRECT TO PACKER RAILGRADE CATTLE TRADE

Prices are on a carcass weight basis before grade and weight discounts for June 6, 2025:

A Grade Steers \$520.00/cwt delivered with delivery for the week of June 16th A Grade Heifers \$519.00/cwt delivered with delivery for the week of June 16th

ONTARIO LIVE CATTLE TRADE

Today at Brussels Livestock: 1.400 Head

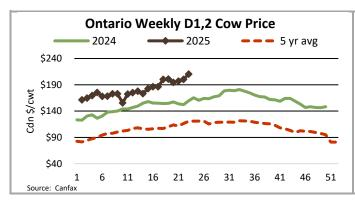
Steers	Price Range	Average	Тор	Heifers	Price Range	Average	Тор
1000+	371.00-403.50	391.40	403.50	900+	353.00-395.00	375.67	402.00
900-999	375.00-430.00	398.59	439.00	800-899	400.00-432.00	418.24	440.00
800-899	390.00-450.00	424.80	457.00	700-799	370.00-444.00	414.06	488.00
700-799	412.00-492.50	456.70	532.50	600-699	409.00-526.00	468.64	537.50
600-699	492.50-540.00	522.50	545.00	500-599	445.00-547.00	505.93	550.00
500-599	460.00-592.50	549.50	592.50	400-499	430.00-605.00	514.09	605.00
400-499	537 50-665 00	581 94	665.00				

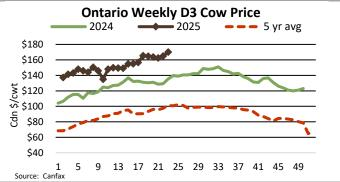
Calves and yearlings are selling full steady.

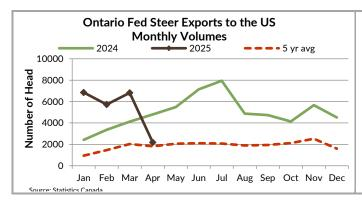
Ontario auction sales on Thursday saw weighted prices for:

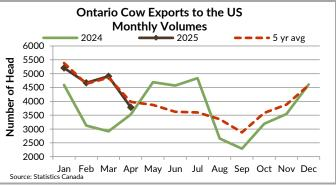
	Volume	Price Range	Average	Тор
Large & Medium Frame Fed Steers +1250 lb	177	295.00-319.50	306.55	322.50
Large & Medium Frame Fed Heifers +1000 lb	43	290.00-309.00	397.16	309.00
Fed Steers, Dairy & Dairy Cross +1250 lbs	42	235.00-271.00	255.44	298.50
Fed Heifers, Dairy & Dairy Cross +1000 lbs	22	233.09-258.18	248.87	264.00
Cows	346	166.33-237.50	193.64	274.00
Bulls under 160 lbs	6	248.67-256.67	252.67	275.00
Bulls over 1600 lbs	13	248.08-275.62	261.04	289.00
Veal calves over 600 lb	120	302.25-345.00	322.70	384.00

To check out individual auction market results on the BFO website go to https://www.ontariobeef.com/market-info/auction-reports/individual-auction-market-reports









ONTARIO STOCKER & FEEDER TRADE

Stocker sale at Ontario Livestock Exchange: June 5, 2025 - 508 Stockers

		_					
Steers	Price Range	Average	Тор	Heifers	Price Range	Average	Тор
1000+	335.00-355.00	346.67	355.00	900+	290.00-365.00	346.56	365.00
900-999	350.00-405.00	379.87	405.00	800-899	372.50-425.00	392.58	425.00
800-899	362.50-460.00	399.17	480.00	700-799	305.00-435.00	376.62	475.00
700-799	355.00-505.00	439.46	545.00	600-699	415.00-495.00	452.76	530.00
600-699	450.00-590.00	514.64	632.50	500-599	390.00-535.00	474.17	535.00
500-599	480.00-610.00	533.70	670.00	400-499	520.00-600.00	565.45	600.00
400-499	520.00-660.00	588.33	660.00				
<399	580.00-730.00	651.43	860.00				

Stockers continue to sell stronger at very high prices.

Stocker sale at Ontario Stockyards Inc: June 5, 2025 - 869 Stockers

Steers	Price Range	Average	Тор	Heifers	Price Range	Average	Тор
900-999	377.50-420.00	404.50	420.00	900+	300.00-400.00	350.59	400.00
800-899	410.00-462.50	438.92	470.00	800-899	400.00-460.00	438.75	460.00
700-799	465.00-525.00	503.80	525.00	700-799	430.00-482.50	465.96	482.50
600-699	485.00-562.50	522.80	636.00	600-699	465.00-557.50	520.43	557.50
500-599	580.00-693.00	624.84	693.00	500-599	495.00-580.00	545.37	580.00
400-499	610.00-706.00	656.26	735.00	400-499	485.00-603.00	563.00	650.00
<399	610.00-865.00	743.06	865.00	300-399	545.00-730.00	651.33	730.00

U.S. BOXED BEEF CUT-OUT VALUES (U.S. FUNDS)

	Choice	Select
	600-900	600-900
Cutout Values (noon estimate):	365.08	356.73
Change (from yesterday's close):	-1.77	+0.12
Current Five Day Average:	365.96	356.92

QUEBEC ELECTRONIC AUCTION MARKET (F.O.B. THE FEEDLOT)

Price Change from Last Week For the week ending June 5, 2024 518.00 -

ALBERTA DIRECT TRADE

Alberta direct trade so far this week have seen light trade develop with dressed sales ranging from 502.00-503.00 delivered, slightly higher than last week. Cattle that traded were being scheduled anywhere from immediate to the second half of July delivery. Light volume of western Canadian fed cattle traded South. Sales to the US were at a premium over local deals. New highs were established this week, this is the fifth year in a row that first half of the year highs have been established in June.

Steers	Live- FOB	N/T	Rail- del	502.00-503.00
Heifers	Live- FOB	N/T	Rail- del	502.00-503.00

U.S. TRADE (U.S. FUNDS)

The U.S. cash cattle trade saw light trade was reported in Texas and Kansas yesterday with live sales ranging from \$230.00-232.00/cwt, \$8.00-10.00/cwt higher than last week. Dressed sales in Iowa and Nebraska ranged from \$370.00-380.00/cwt, \$5.00-10.00/cwt higher. Live sales in Nebraska were at \$240.00/cwt, \$5.00/cwt higher. Today, light trade in Nebraska is reported at \$242.00/cwt live, \$7.00/cwt higher than the previous weeks, dressed bids is noted from \$378.00-\$382.00/cwt. Wholesale beef prices have not kept pace with rising cattle prices pushing packer margins further into the red.

Choice and Select Steers and Heifers: Live 230.00-240.00

Rail 370.00-380.00

CHICAGO MERCANTILE EXCHANGE

Closing quotes on futures today were as follows:

Live Cattle			Feeder			Corn		
	US \$ cwt			US \$ cwt			US \$/bu	
Jun	226.30	+3.40	Aug	310.15	+1.00	Jul	4.424	+3.0
Aug	218.87	+2.05	Sep	309.12	+0.82	Sep	4.332	+1.6
Oct	215.52	+1.55	Oct	306.90	+0.82	Dec	4.492	+1.0
Dec	214.95	+1.05	Nov	304.30	+0.80	Mar	4.642	+0.2
Feb	213.75	+0.55	Jan	298.60	+0.55	May	4.732	+0.4
Apr	212.35	+0.25	Mar	295.10	+0.52	Jul	4.786	+0.6
Soybeans			Soft Red	Winter Whe	at	Canadia	n \$	
Soybeans	US \$/bu		Soft Red	Winter Whe	at	Canadia	n \$	
Soybeans Jul	US \$/bu 10.572	+5.4	Soft Red Jul		+9.2	Canadia Spot	n \$ 73.04	-0.15
•	•	+5.4 +4.2		US \$/bu			·	-0.15 -0.21
Jul	10.572		Jul	US \$/bu 5.546	+9.2	Spot	73.04	
Jul Aug	10.572 10.506	+4.2	Jul Sep	US \$/bu 5.546 5.686	+9.2 +9.0	Spot Jun	73.04 73.03	-0.21
Jul Aug Sep	10.572 10.506 10.282	+4.2 +2.4	Jul Sep Dec	US \$/bu 5.546 5.686 5.896	+9.2 +9.0 +8.6	Spot Jun Sep	73.04 73.03 73.36	-0.21 -0.20

Beef Farmers of Ontario I Phone: 519.824.0334 I Fax: 519.824.9101 I Email: markets@ontariobeef.com

ONTARIO STOCKER AND BRED COW SPRING SALES

June 2512:00 pmAylmer Stockyards IncSpecial Spring Stocker SaleJune 251:00 pmVankleek Hill Livestock ExchangeSpecial Spring Stocker Sale