

# DAILY MARKET INFORMATION REPORT - FRIDAY July 11, 2025

#### ONTARIO DIRECT TO PACKER RAILGRADE CATTLE TRADE

Prices are on a carcass weight basis before grade and weight discounts for July 11, 2025:

A Grade Steers \$530.00/cwt delivered with delivery for the week of July 21st

A Grade Heifers \$529.00/cwt delivered with delivery for the week of July 21st

## **ONTARIO LIVE CATTLE TRADE**

Today at Brussels Livestock: 625 Head

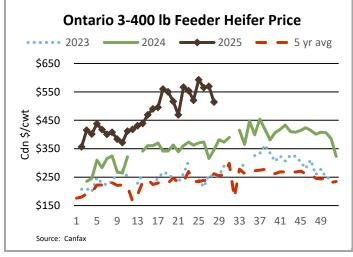
Steers	Price Range	Average	Тор	Heifers	Price Range	Average	Тор
1000+	366.00-408.00	388.86	420.00	900+	349.00-403.50	372.70	431.00
900-999	402.50-432.00	416.61	441.00	800-899	395.00-439.00	421.15	439.00
800-899	432.00-470.00	456.08	470.00	700-799	445.00-475.00	458.44	475.00
700-799	491.00-545.00	514.31	545.00	600-699	460.00-527.00	502.71	527.00
600-699	487.00-623.00	558.64	623.00	500-599	530.00-632.50	576.87	632.50
500-599	525.00-614.00	582.50	614.00				

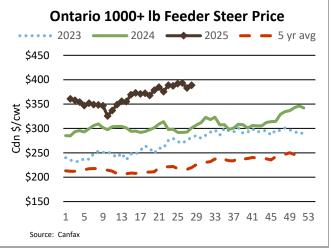
Steer calves & yearlings sold full steady. Heifers sold \$10.00-\$15.00/cwt higher.

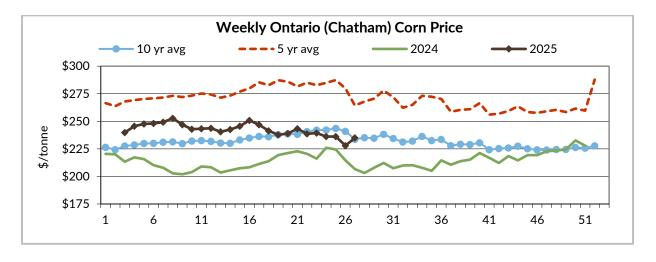
# Ontario auction sales on Thursday saw weighted prices for:

	Volume	Price Range	Average	Тор
Large & Medium Frame Fed Steers +1250 lb	75	302.50-323.50	313.10	324.00
Large & Medium Frame Fed Heifers +1000 lb	59	295.73-319.32	306.12	324.00
Fed Steers, Dairy & Dairy Cross +1250 lbs	32	255.00-287.00	269.44	287.00
Fed Heifers, Dairy & Dairy Cross +1000 lbs	22	202.00-257.00	233.61	298.00
Cows	300	158.08-226.21	186.96	269.00
Bulls under 160 lbs	6	228.00-261.67	243.67	280.00
Bulls over 1600 lbs	12	201.67-264.58	238.58	278.00
Veal calves over 600 lb	137	260.00-332.00	294.65	425.00

To check out individual auction market results on the BFO website go to https://www.ontariobeef.com/market-info/auction-reports/individual-auction-market-reports







#### ONTARIO STOCKER & FEEDER TRADE

Stocker sale at Ontario Livestock Exchange: July 10, 2025 - 395 Stockers

Steers	Price Range	Average	Тор	Heifers	Price Range	Average	Тор
1000+	325.00-400.00	357.50	400.00	900+	300.00-385.00	338.31	405.00
900-999	315.00-430.00	376.67	685.00	800-899	340.00-370.00	348.89	387.50
800-899	305.00-430.00	384.29	470.00	700-799	365.00-460.00	406.92	485.00
700-799	400.00-520.00	458.30	520.00	600-699	385.00-535.00	481.02	580.00
600-699	370.00-595.00	508.10	625.00	500-599	490.00-570.00	547.91	570.00
500-599	560.00-695.00	607.12	695.00	400-499	520.00-640.00	613.00	640.00
400-499	450.00-695.00	565.91	695.00				
<399	380.00-840.00	655.81	1010.00				

Stockers continued to sell stronger once again.

Stocker sale at Ontario Stockyards Inc: July 10, 2025 - 264 Stockers

Steers	Price Range	Average	Top	Heifers	Price Range	Average	Top
800-899	399.00-493.00	463.79	493.00	900+	277.50-327.00	303.71	327.00
700-799	420.00-525.50	480.58	532.00	700-799	360.00-477.50	447.63	477.50
600-699	460.00-602.50	529.92	602.50	600-699	465.00-557.50	513.38	557.50
500-599	520.00-645.00	582.67	678.00	500-599	545.00-630.00	602.30	630.00
400-499	657.50-700.00	679.53	700.00	400-499	600.00-705.00	648.18	705.00

Stockers sold actively on a strong market.

## U.S. BOXED BEEF CUT-OUT VALUES (U.S. FUNDS)

	Choice	Select
	600-900	600-900
Cutout Values (noon estimate):	378.64	366.49
Change (from yesterday's close):	-6.02	-4.37
Current Five Day Average:	388.98	375.71

## QUEBEC ELECTRONIC AUCTION MARKET (F.O.B. THE FEEDLOT)

Price Change from Last Week

For the week ending July 10, 2025 522.25-526.00 +3.38

#### ALBERTA DIRECT TRADE

**Alberta direct trade** this week seen light trade develops with dressed sales ranging from \$495.00-\$500.00/cwt delivered, steady to \$1.00/cwt lower than the previous week. Most of the cattle that traded were being scheduled for delivery throughout the most of August. With the futures market rallying this week many were expecting stronger cash prices, however, that was not the case as Canadian fed prices were steady to slightly lower.

Steers	Live- FOB	N/T	Rail- del	495.00-500.00
Heifers	Live- FOB	N/T	Rail- del	495.00-500.00

## U.S. TRADE (U.S. FUNDS)

The U.S. cash cattle trade saw light trade reported in the Northern feeding states yesterday with dressed sales ranging from \$370.00-\$372.00/cwt, steady to \$2.00/cwt higher than the previous week. Live sales in Nebraska were at \$232.00/cwt. Today, live sales in Kansas were reported from \$228.00-\$230.00/cwt, \$4.00-\$5.00/cwt stronger than the previous week. Live sales In Nebraska were reported from \$238.00-\$240.00/cwt, while dressed sales were reported at \$380.00/cwt, \$10.00-\$12.00/cwt higher than last week. The Mexican feeder cattle import situation has been a moving target. The US has once again closed their boarders to Mexican feeder cattle. Meaning the one port in Douglas Arizona is now closed for the time being.

Choice and Select Steers and Heifers: Live 232.00-232.00 Rail 370.00-372.00

#### CHICAGO MERCANTILE EXCHANGE

Closing quotes on futures today were as follows:

Live Cattle		•	Feeder			Corn		
	US \$ cwt			US \$ cwt			US \$/bu	
Aug	222.20	+2.97	Aug	325.32	+4.05	Jul	4.030	-4.2
Oct	219.70	+2.62	Sep	325.40	+4.17	Sep	3.960	-3.2
Dec	219.57	+2.32	Oct	323.20	+4.07	Dec	4.122	-4.2
Feb	219.60	+2.40	Nov	319.92	+3.85	Mar	4.290	-4.6
Apr	219.32	+2.45	Jan	312.22	+3.45	May	4.396	-4.6
Jun	211.87	+2.25	Mar	306.97	+3.15	Jul	4.470	-4.2
Soybeans			Soft Red	Winter Whea	nt	Canadia	n \$	
Soybeans	US \$/bu		Soft Red	Winter Whea	nt	Canadia	n \$	
Soybeans Jul	<b>US \$/bu</b> 10.040	-8.4	Soft Red Jul		-9.4	Canadia Spot	n <b>\$</b> 73.12	+0.01
•	•	-8.4 -8.2		US \$/bu			•	+0.01 -0.03
Jul	10.040		Jul	<b>US \$/bu</b> 5.406	-9.4	Spot	73.12	
Jul Aug	10.040 10.042	-8.2	Jul Sep	<b>US \$/bu</b> 5.406 5.450	-9.4 -9.4	Spot Sep	73.12 73.35	-0.03
Jul Aug Sep	10.040 10.042 9.950	-8.2 -7.2	Jul Sep Dec	<b>US \$/bu</b> 5.406 5.450 5.654	-9.4 -9.4 -9.4	Spot Sep Dec	73.12 73.35 73.67	-0.03 -0.04

Beef Farmers of Ontario I Phone: 519.824.0334 I Fax: 519.824.9101 I Email: markets@ontariobeef.com